

INTERNAL QUALITY ASSURANCE CELL, SALIPUR AUTONOMOUS COLLEGE, SALIPUR. ODISHA. 754202

STUDENTS SATISFACTION SURVEY 2020-21

Salipur Autonomous College, Salipur in Odisha is an oldest higher education institute which imparts education to the students of eastern region of the state. It is surrounded by more than ten education institutes in a radius of 10 kms. It conducts Students Satisfaction Survey (SSS) annually to increase its teaching-learning, infrastructure, student support and other welfare amenities. This survey includes the questionnaire recommended by NAAC - Teaching-Learning and Evaluation aspects; in addition the survey has includes the institution infrastructure, welfare aspects, outreach programmes along with other parameters. The organization, guidelines, questionnaire and the results of the SSS are included.

To impart quality education, holistic development and provide competent resources to the society, stakeholder's inputs create a cutting edge in achieving this. Our institute, Salipur Autonomous College is one of the pioneer Higher Education Institution of Odisha imparting General as well as Professional Education. Your participation in the survey will create better avenues for future generations and thereby creating a benchmark in the society.

A student will have to participate in the Students Satisfaction Survey with outmost sincerity to increase the teaching-learning and other aspects of the institution.

PARAMETERS OF THE QUESTIONNAIRE

A) Please confirm this is the first and only time you answer this survey.									
а	Yes:	Yes:			b) No:				
B) Age: C) Name of College:									
C) Gender:	a)	Male		b)	Female	e	c)	Transgender	
D) Name of	Prgramm	ie:	a)	UG		b)	PG		
E) Stream:	a)	Humar	nities	b)	Scienc	e	c)	Commerce	
F) Specializ	zation:								

Instructions to fill the questionnaire

- All questions should be compulsorily attempted.
- Each question has five responses, choose the most appropriate one.
- The response to the qualitative question no. 21 is student's opportunity to give suggestions or improvements; she/he can also mention weaknesses of the institute here. (Kindly restrict your response to teaching learning process only)

Criterion II – Teaching–Learning and Evaluation StudentSatisfaction Survey on Teaching Learning Process

Following are questions for online student satisfaction survey regarding teaching learning process.

1. How much of the syllabus was covered in the class?

4 – 85 to 100%

3 - 70 to 84%

2 - 55 to 69%

1-30 to 54%

0 -Below 30%

- 2. How well did the teachers prepare forthe classes?
 - 4 -Thoroughly
 - 3 Satisfactorily
 - 2 Poorly
 - 1 Indifferently
 - 0 Won't teach at all
- 3. How well were the teachers able to
 - communicate?
 - 4-Always effective 3 Sometimes effective
 - 2-Just satisfactory
 - 1- Generally ineffective
 - 0 Very poor communication
- 4. The teacher's approach to teaching can best bedescribed as
 - 4- Excellent
 - 3- Very good
 - 2 Good
 - 1- Fair
 - 0- Unfair
- 5. Fairness of the internal evaluation process by the teachers:
 - 4- Always fair
 - 3- Usually fair
 - 2- Sometime unfair
 - 1- Usually unfair
 - 0- Unfair
 - 6. Was your performance in assignment discussed with you:
 - 4- Every time
 - 3- Usually
 - 2-Ocassionally/sometimes
 - 1-Rarely
 - 0-Never
 - 7. The institute takes active interest in promoting internship, student exchange, field visit opportunities for students.
 - 4 Regularly
 - 3 Often
 - 2 Sometimes
 - 1-Rarely
 - 0-Never

- 8. The teaching and mentoring process in your institution facilitates you incognitive, social and emotional growth.
 - 4-Significantly
 - 3-Very well
 - 2-Moderately
 - 1-Marginally
 - 0-Not at all
- 9. The institute provides multiple opportunities to learn and grow
 - 4-Strongly agree
 - 3-Agree
 - 2-Neutral
 - 1-Disagree
 - 0-Strongly disagree
- 10. Teachers inform you about your expected competencies, course outcomes and programme outcomes.
 - 4-Every time
 - 3-Usually
 - 2-Occasionally/sometimes
 - 1-Rarely
 - 0-Never
- 11. Your mentor does a necessary follow-up with an assigned task to you.
 - 4-Every time
 - 3-Usually
 - 2-Occasionally/ sometimes
 - 1-Rarely
 - 0-I don't have a mentor
- 12. The teachers illustrate the concepts through examples and applications.
 - 4-Every time
 - 3-Usually
 - 2-Occasionally/ sometimes
 - 1-Rarely
 - 0-Never
- 13. The teachers identify your strengths and encourage you with providing rightlevel of challenges.
 - 4 Fully
 - 3 Reasonably
 - 2 Partially
 - 1 Slightly
 - 0- Unable to

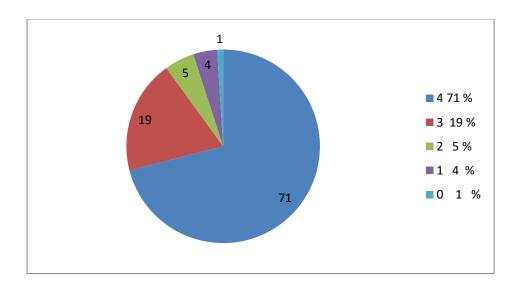
- 14. Teachers are able to identify your weaknesses and help you to overcome them.
 - 4 Every time
 - 3 Usually
 - 2 Occasionally/Sometimes
 - 1 Rarely
 - 0 Never
 - 15. The institution makes effort to engage students in the monitoring, reviewand continuous quality improvement of the teaching learning process.
- 4-Strongly agree
- 3-Agree
- 2-Neutral
- 1-Disagree
- 0-Strongly disagree
 - 16. The institute/ teachers use student centric methods, such as experientiallearning, participative learning and problem solving methodologies for enhancing learning experiences.
 - 4-To a great extent
 - 3-Moderate
 - 2-Some what
 - 1-Very little
 - 0-Not at all
 - 17. Teachers encourage you to participate in extracurricular activities.
 - 4-Strongly agree
 - 3-Agree
 - 2-Neutral
 - 1-Disagree
 - 0-Strongly disagree
 - 18.Efforts are made by the institute/ teachers to inculcate soft skills, life skills and employability skills to make you ready for the world of work.
 - 4-To a great extent
 - 3-Moderate
 - 2-Some what
 - 1-Very little
 - 0-Not at all
 - 19. What percentage of teachers use ICT tools such as LCD projector, Multimedia, etc. while teaching.

- 4-Above 90%
- 3-70 89%
- 2-50 69%
- 1-30 49%
- 0-Below 29%
- 20. The overall quality of teaching-learning process in your institute isvery good.
 - 4-Strongly agree
 - 3-Agree
 - 2-Neutral
 - 1-Disagree
 - 0-Strongly disagree
- 21. Give three observation / suggestions to improve the overall teaching –learning experience in your institution

A student is advised to answer all the questions. Each questionnaire contains 5 options; each student is advised to select one option which is suitable to his/her choice.

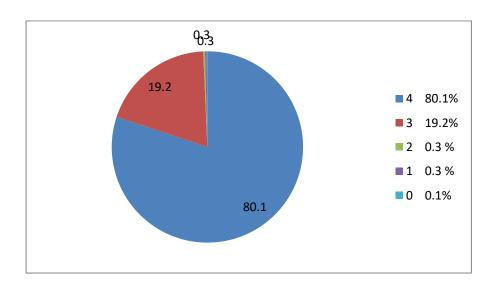
The % of students who have participated in the SSS and have given their choice for each parameter are given below:

1. How much of the syllabus was covered in the class? 4 – 85 to 100% 3 – 70 to 84% 2 – 55 to 69% 1– 30 to 54% 0 –Below 30%



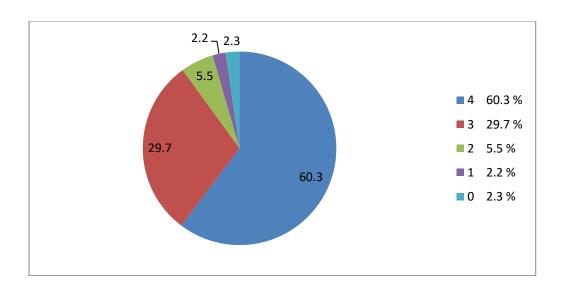
2. How well did the teachers prepare for the classes?

4 – Thoroughly 3 – Satisfactorily 2 – Poorly 1 – Indifferently 0 – Won't teach at all

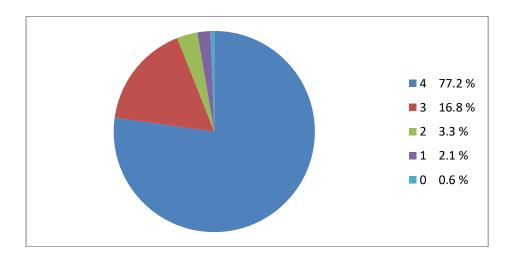


3. How well were the teachers able to communicate?

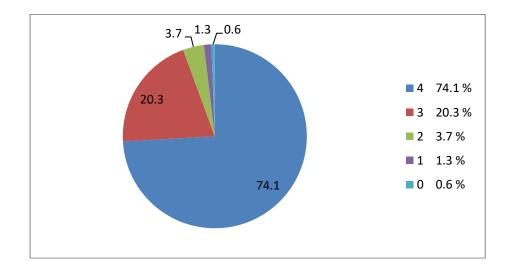
4- Always effective $\, 3 - Sometimes \, effective \, 2 - Just satisfactory \, 1 - Generally ineffective \, 0- Very poor communication \,$



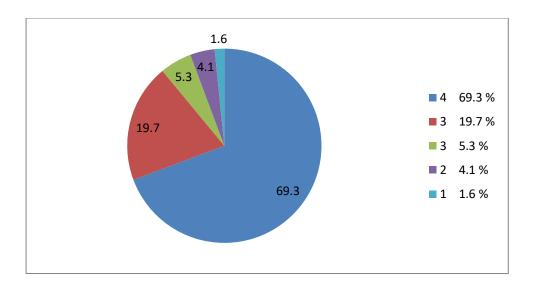
4. The teacher's approach to teaching can best bedescribed as 4– Excellent 3- Very good 2– Good 1-Fair 0-Unfair



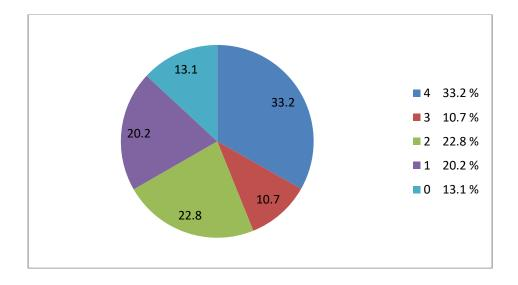
5. Fairness of the internal evaluation process by the teachers: 4- Always fair 3- Usually fair 2- Sometime unfair 1-Usually unfair 0-Unfair



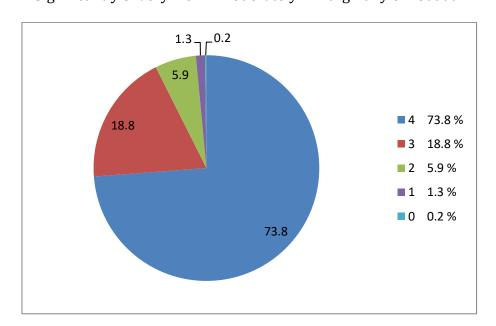
6. Was your performance in assignment discussed with you: 4- Every time 3-Usually 2-Ocassionally/sometimes 1-Rarely 0-Never



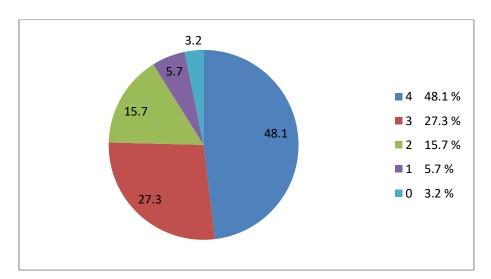
- 7. The institute takes active interest in promoting internship, student exchange, field visit opportunities for students.
 - 4 Regularly 3 Often 2- Sometimes 1-Rarely 0– Never



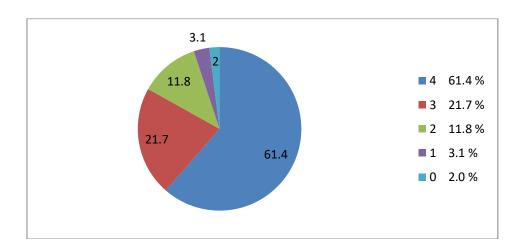
8. The teaching and mentoring process in your institution facilitates you incognitive, social and emotional growth.
4-Significantly 3-Very well 2-Moderately 1-Marginally 0-Not at all



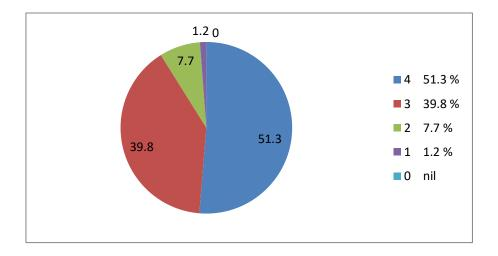
9. The institute provides multiple opportunities to learn and grow 4-Strongly agree 3-Agree 2-Neutral 1-Disagree 0-Stronglydisagree



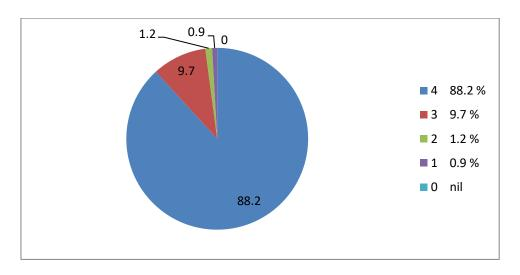
- 10. Teachers inform you about your expected competencies, course outcomes and programme outcomes.
 - 4-Every time 3-Usually 2-Occasionally/ sometimes 1-Rarely 0-Never



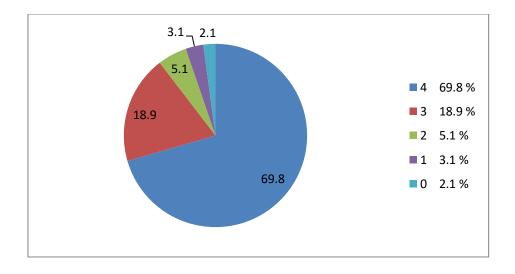
- 11. Your mentor does a necessary follow-up with an assigned task to you.
 - 4-Every time 3-Usually 2-Occasionally/ sometimes 1-Rarely 0-I don't have a mentor



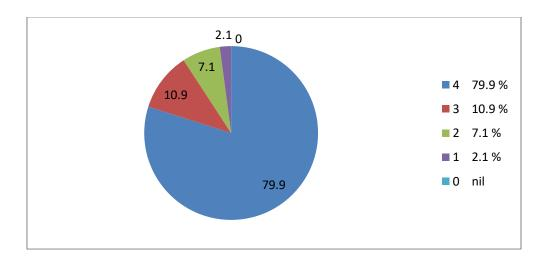
- 12. The teachers illustrate the concepts through examples and applications.
 - 4-Every time 3-Usually 2-Occasionally/ sometimes 1-Rarely 0-Never



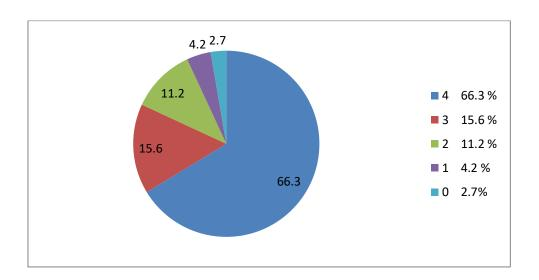
- 13. The teachers identify your strengths and encourage you with providing rightlevel of challenges.
 - 4 Fully 3 Reasonably 2 Partially 1 Slightly 0– Unable to



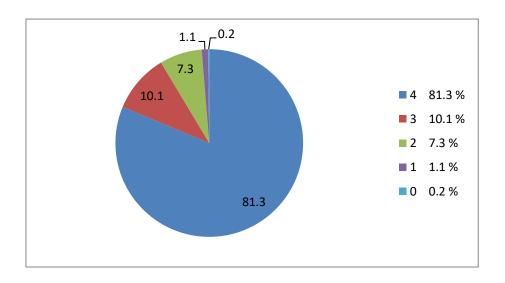
- 14. Teachers are able to identify your weaknesses and help you to overcome them.
 - 1 4 Every time 3 Usually 2 Occasionally/Sometimes 1 Rarely 0–Never



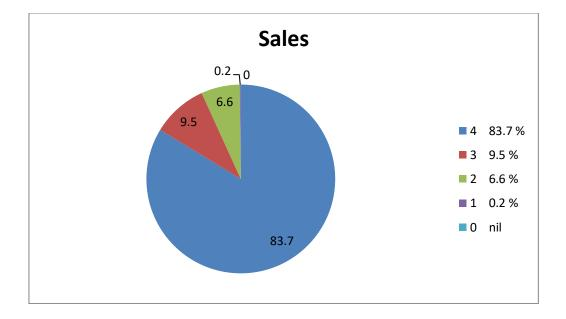
- 15. The institution makes effort to engage students in the monitoring, reviewand continuous quality improvement of the teaching learning process.
 - 4-Strongly agree 3-Agree 2-Neutral 1-Disagree 0-Strongly disagree



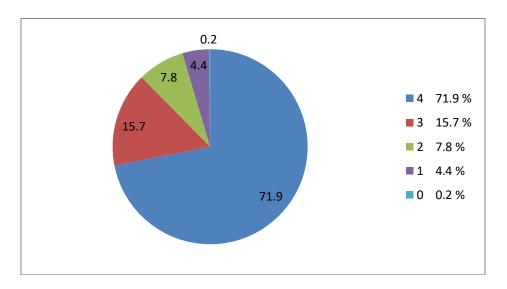
- 16. The institute/ teachers use student centric methods, such as experientiallearning, participative learning and problem solving methodologies for enhancing learning experiences.
 - 4-To a great extent 3-Moderate 2-Somewhat 1-Very little 0-Not at all



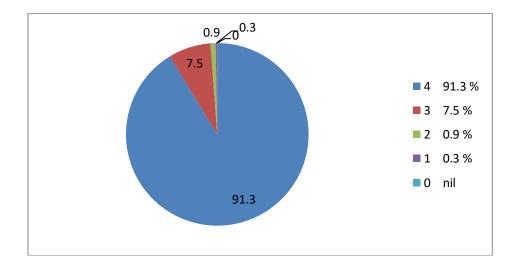
17. Teachers encourage you to participate in extracurricular activities. 4-Strongly agree 3-Agree 2-Neutral 1-Disagree 0-Strongly disagree



- 18. Efforts are made by the institute/ teachers to inculcate soft skills, life skills and employability skills to make you ready for the world of work.
 - 4-To a great extent 3-Moderate 2-Somewhat 1-Very little 0-Not at all

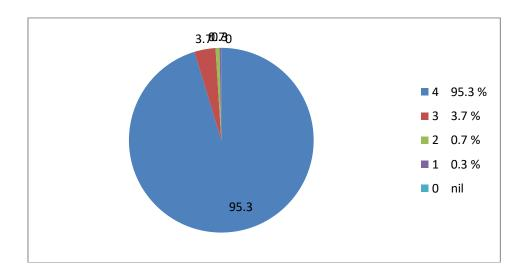


19. What percentage of teachers use ICT tools such as LCD projector, Multimedia, etc. while teaching. 4-Above 90% 3-70 – 89% 2-50 – 69% 1-30 – 49% 0-Below 29%



20. The overall quality of teaching-learning process in your institute isvery good.

4-Strongly agree 3-Agree 2-Neutral 1-Disagree 0-Strongly disagree



These were the findings of the SSS done for the academic year 2020-21, in which 803 students participated in the survey.